

GOREGULATOR, INC. A division of CIROR International, Inc.

HPR-2 Electrically Heated Regulators

The HPR-2 Series heated pressure regulator is designed to supply heat to samples entering instrumentation systems. It can be used to preheat liquids, to prevent condensation of gases or to vaporize liquids prior to gas analysis.

The modular design of the HPR-2 consists of heat exchanger and pressure control sections. The pressure control section is patterned after the time proven design of the PR-1 pressure reducing regulator and provides the same excellent outlet pressure stability. The heat exchanger section is made up of a body and heat exchange element. The heat exchange element uses GO Regulator's unique spiral wrapped screen as the heat exchange surface. This screen has up to 100 square inches of heat transfer area and careful design forces all sample flow to pass through the element.

The HPR-2 Series of vaporizing pressure reducing regulators enjoy both CSA and KEMA (Cenelec) approvals. The electrical components of this unit are securely housed in a Class A, B, C, D condulet assuring that there is always an adequate flame path between the environment and the controller. Safety considerations can be further enhanced by using the optional TCO (Thermal Cut Out) heater cartridge and proportional controller. These features enable the unit to boast a T3 rating with 150 watts of power.

Features & Specifications

- 316L stainless steel construction
- · Optional Hastelloy C and Monel
- · Electropolished body with better than 25 Ra finish in diaphragm cavity
- Operating temperatures up to 380° F (193° C)
- · Bubble tight shutoff
- Outlet pressures 0-10, 0-25, 0-50, 0-100, 0-250, and 0-500 psig
- Modular pressure control and heat exchanger assemblies for easy maintenance
- Unique spiral wrapped heat exchange element provides up to 100 square inches of heat transfer area
- Available in 110VAC or 240VAC
- Heating capacity ranges are 40, 50, 100 and 150 watts
- Optional TCO heating cartridge and proportional controller
- CSA certification # LR-82566-5
- KEMA certification # Ex-96.D.1862
- C_V flow coefficients of 0.06, 0.025, 0.2

2301 Wardlow Circle Corona, CA 92880 tel 909.270.6200 fax 909.270.6201 www.goreg.com sales@goreg.com

HPR-2 Electrically Heated Regulators

How to Order

See page 3 for standard configurations. For additional configurations, consult the factory. Port locations, see pages 4 and 5.

Maximum Temperature & Operating Inlet Pressures

HPR-2 Electric 2 Piece Assembly (Heater Block and Regulator Body Separate)

Seat Material	Maximum Temperature	@	Maximum Operating Inlet Pressure
Tefzel®	Up to 175° F (80° C)	@	3600 psig (24.82 MPa)
	176° F to 300° F (80° C to 148° C)	@	1000 psig (6.90 MPa)
	301° F to 380° F (148° C to 193° C)	@	400 psig (2.76 MPa)
High Density Teflon®	Up to 175° F (80° C)	@	3600 psig (24.82 MPa)
	176° F to 300° F (80° C to 148° C)	@	1000 psig (6.90 MPa)
	301° F to 380° F (148° C to 193° C)	@	400 psig (2.76 MPa)
PCTFE (formerly Kel-F81)	Up to 380° F (193° C)	@	3600 psig (24.82 MPa)
Polyimide	Up to 380° F (193° C)	@	3600 psig (24.82 MPa)
PEEK	Up to 380° F (193° C)	@	3600 psig (24.82 MPa)

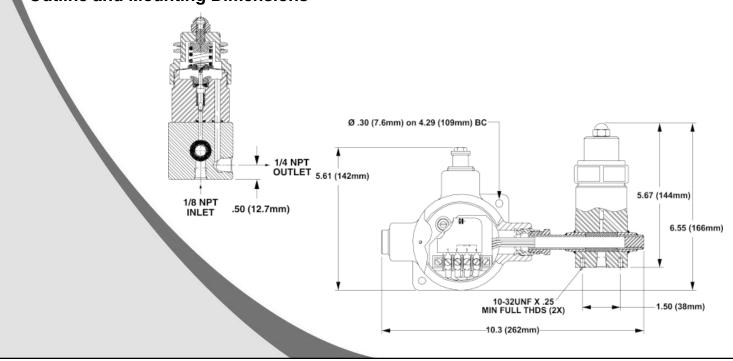
HPR-2 Electric 1 Piece Assembly


(Integral Heater Block and Regulator)

Seat Material	Maximum Temperature	@	Maximum Operating Inlet Pressure
Tefzel®	Up to 175° F (80° C)	@	3600 psig (24.82 MPa)
	176° F to 300° F (80° C to 148° C)	@	1000 psig (6.90 MPa)
	301° F to 380° F (148° C to 193° C)	@	400 psig (2.76 MPa)
High Density Teflon®	Up to 175° F (80° C)	@	3600 psig (24.82 MPa)
	176° F to 300° F (80° C to 148° C)	@	1000 psig (6.90 MPa)
	301° F to 380° F (148° C to 193° C)	@	400 psig (2.76 MPa)
PCTFE (formerly Kel-F81)	Up to 380° F (193° C)	@	3600 psig (24.82 MPa)
Polyimide	Up to 380° F (193° C)	@	6000 psig (41.37 MPa)
PEEK	Up to 380° F (193° C)	@	6000 psig (41.37 MPa)

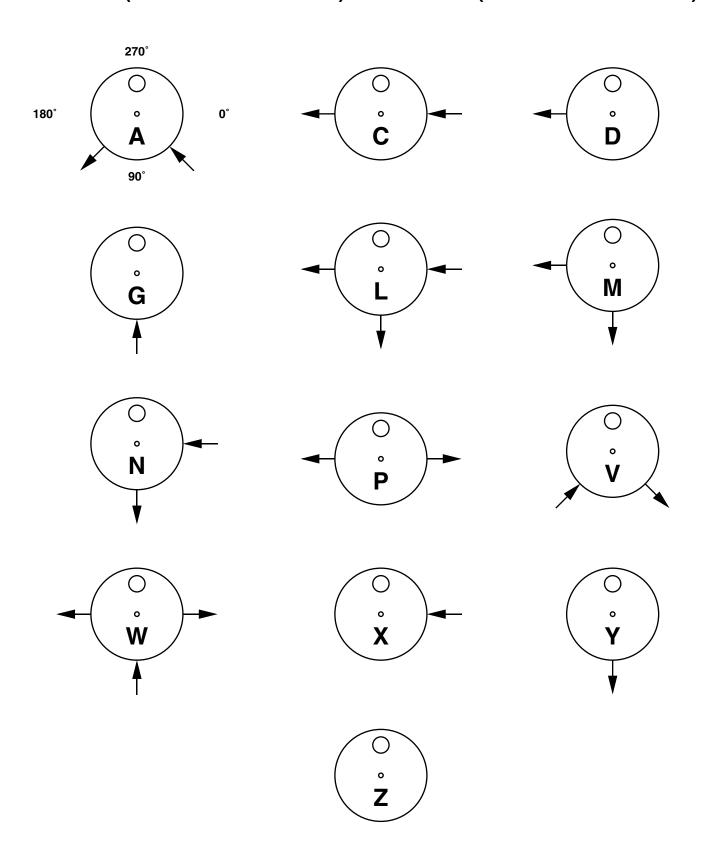
Tefzel® and Teflon® are registered trademarks of Dupont.

Outline and Mounting Dimensions



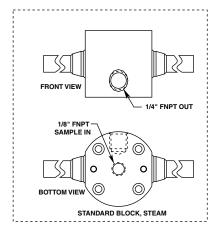


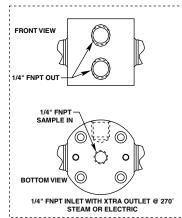
REGULATOR BODY PORTING CONFIGURATIONS FOR HPR-2 (STEAM & ELECTRIC) & HPR-2XW (STEAM & ELECTRIC)

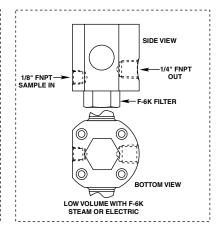


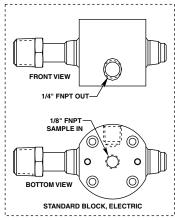
LOCATION OF PORTS FROM TOP VIEW ARROW POINTING TOWARD BODY IS INLET ARROW POINTING AWAY FROM BODY IS OUTLET

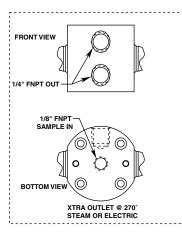
HEATER BLOCK CONFIGURATIONS FOR HPR-2 (STEAM & ELECTRIC) & HPR-2XW (STEAM & ELECTRIC)

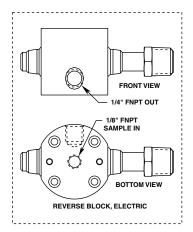


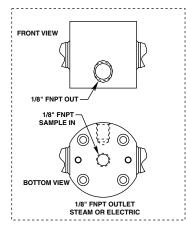


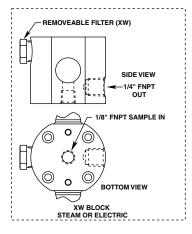












HEATER BLOCK CONFIGURATIONS FOR HPR-2 (STEAM & ELECTRIC) & HPR-2XW (STEAM & ELECTRIC) (CONTINUED)

